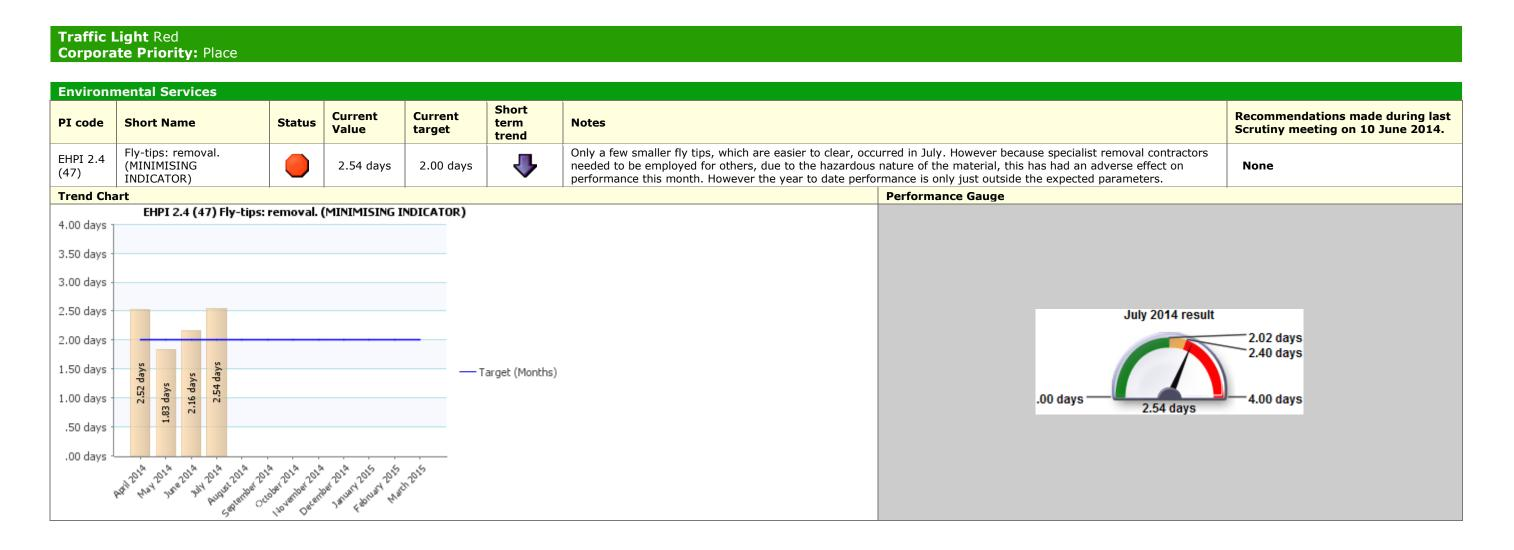
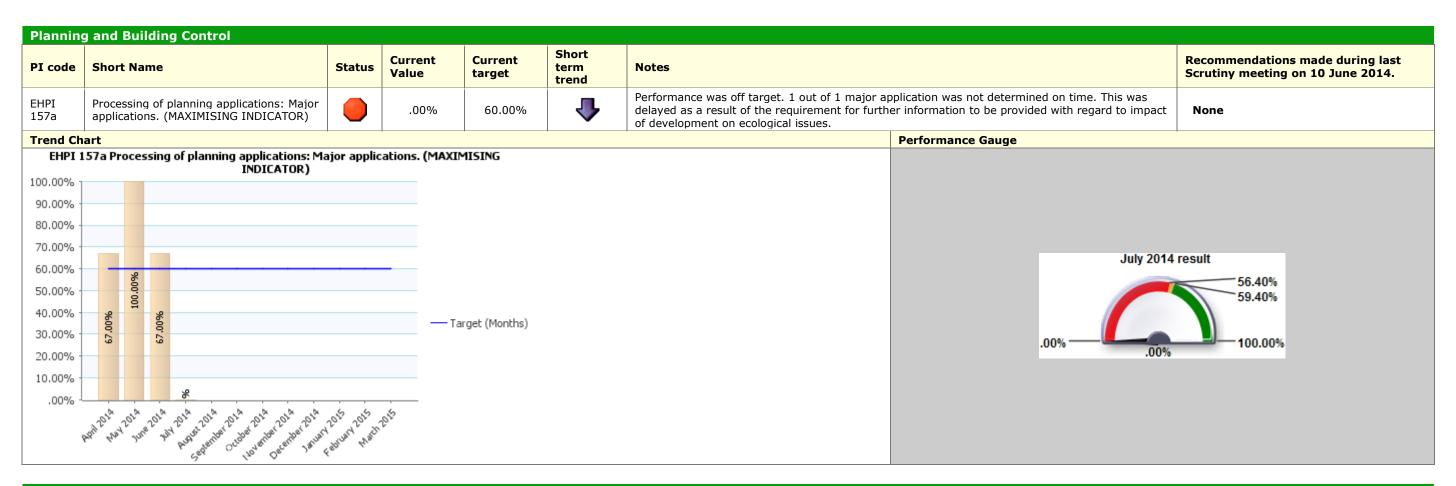
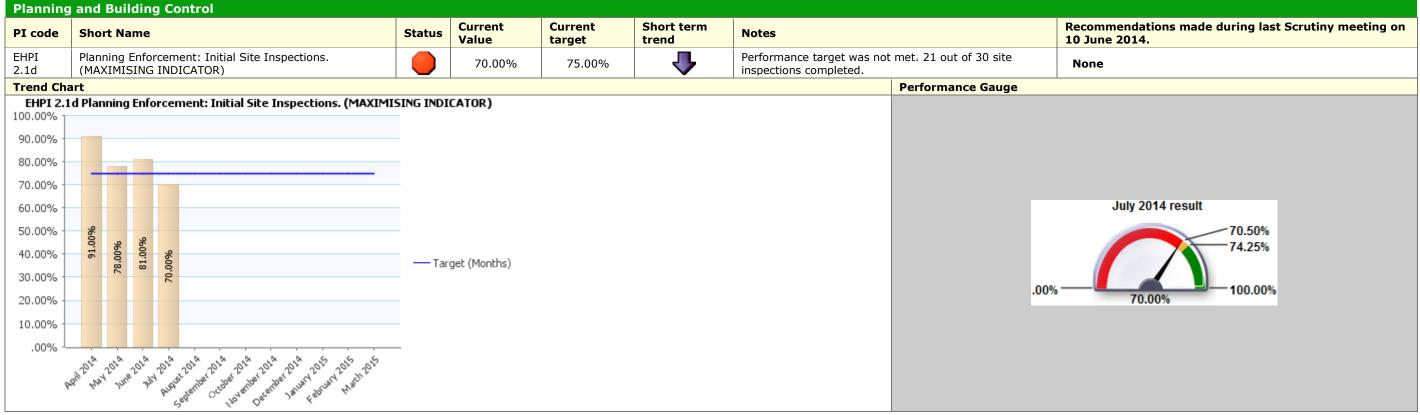
April to July Environment Scrutiny Healthcheck 2014/15



Essential Reference Paper C



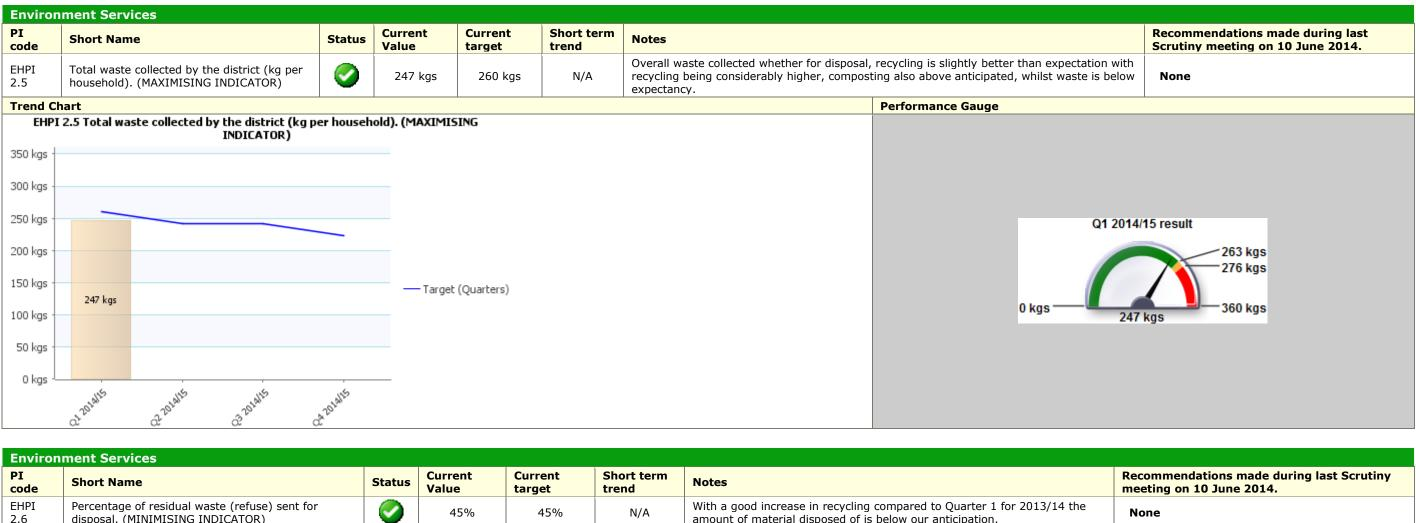




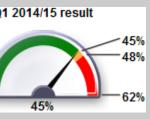
Traffic Light Green **Corporate Priority:** Place **Environment Services** Short ΡI Current Current Short Name Status Notes term code Value target trend Waste: missed collections per 100,000 Whilst the levels for the recycling & composting services were similar to last month the mis EHPI \mathbf{J} \bigcirc collections of household. (MINIMISING collections on refuse rose from 26 to 37 per 100,000 collections. The overall performance 39.15 46.00 2.2 INDICATOR) year's remains better than expected. Performance Gauge Trend Chart EHPI 2.2 Waste: missed collections per 100,000 collections of household. (MINIMISING INDICATOR) 200.00 175.00 150.00 125.00 48.76 ~ 100.00 46.46 75.00 Target (Months) .00 50.00 39.15 25.00 35.43 32.29 27.04 .00 April 21 th 121 have 21 have 20 have 2

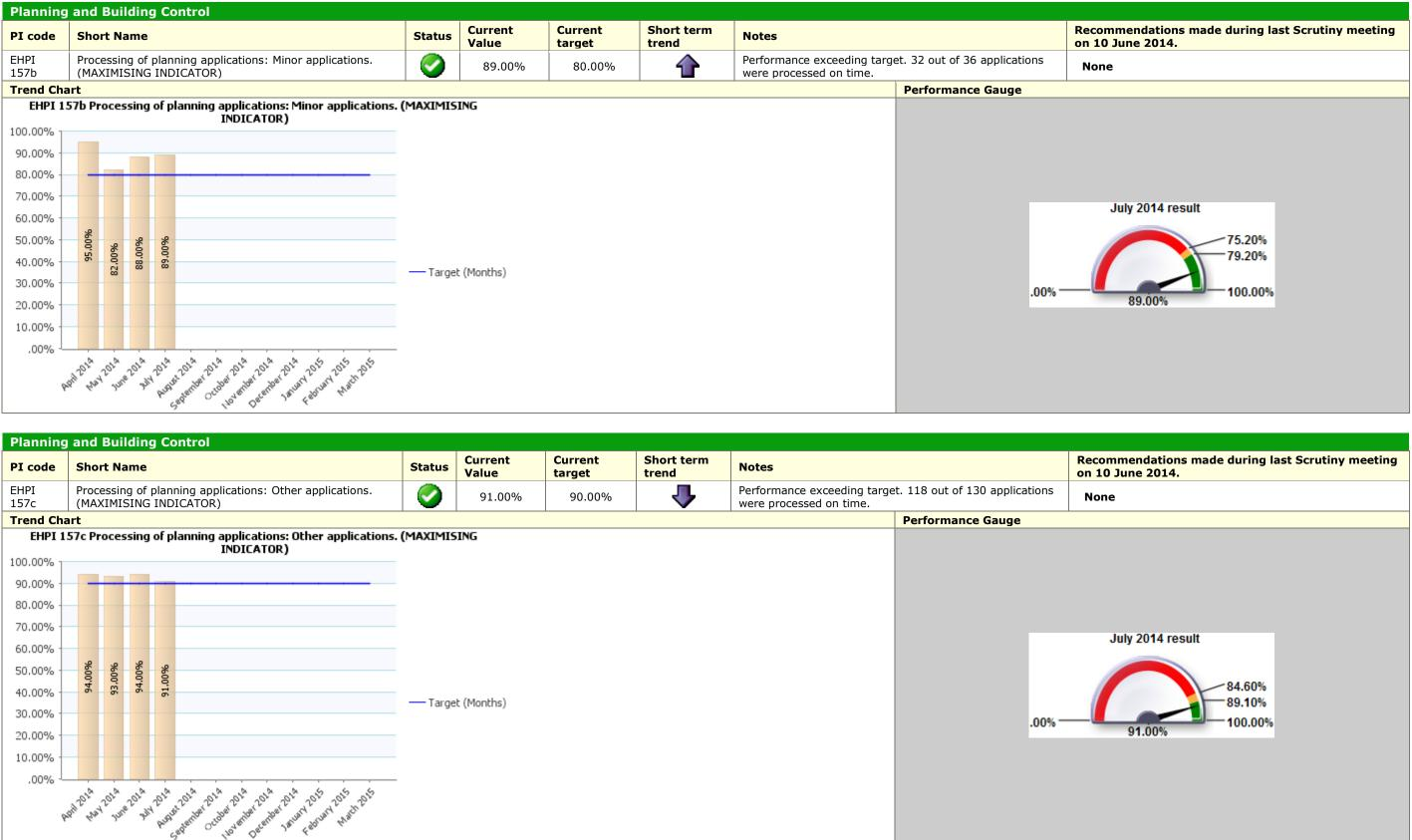
Essential Reference Paper C

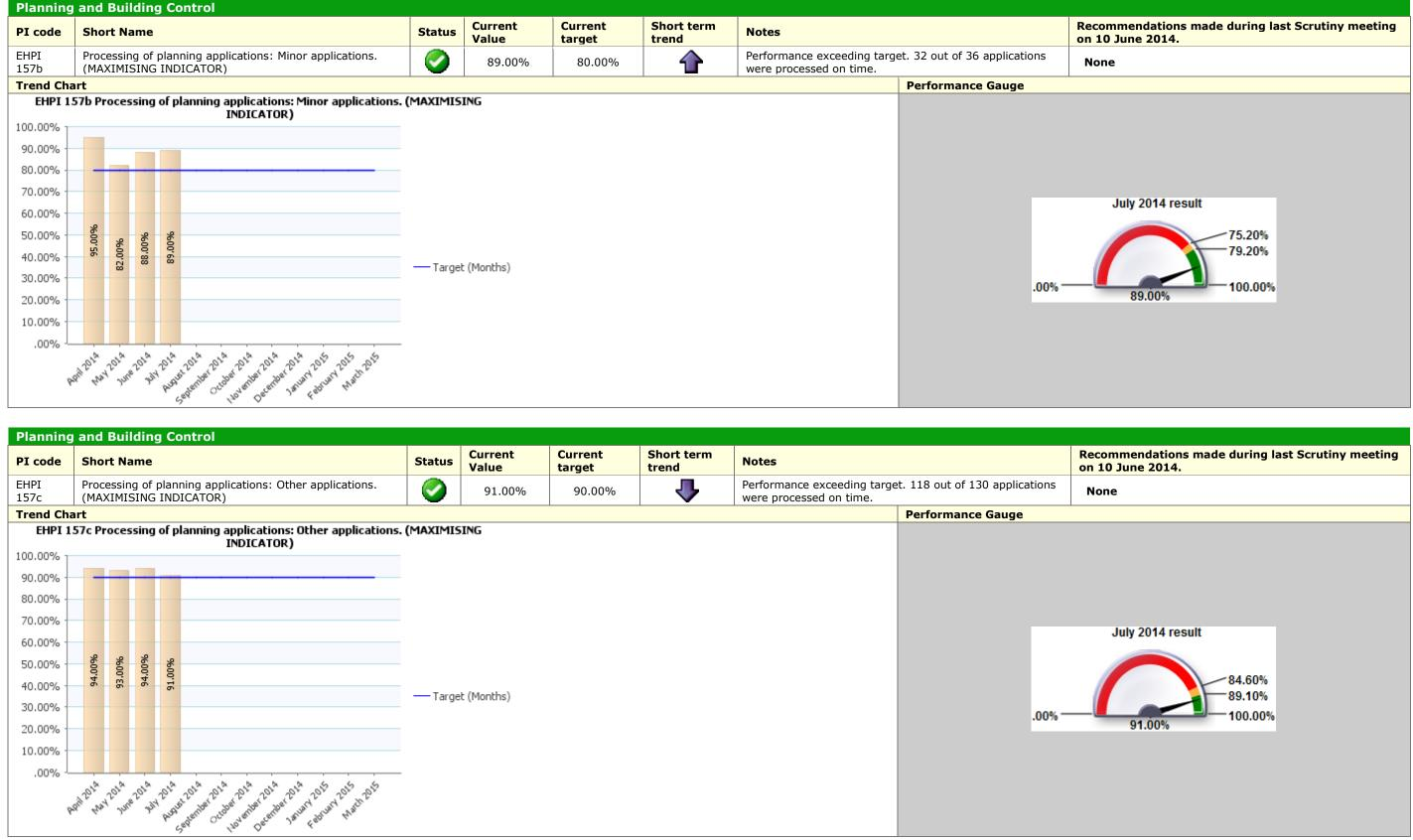
	Recommendations made during last Scrutiny meeting on 10 June 2014.
issed this	None
luly 2014	result
39.15	200.00
59.15	

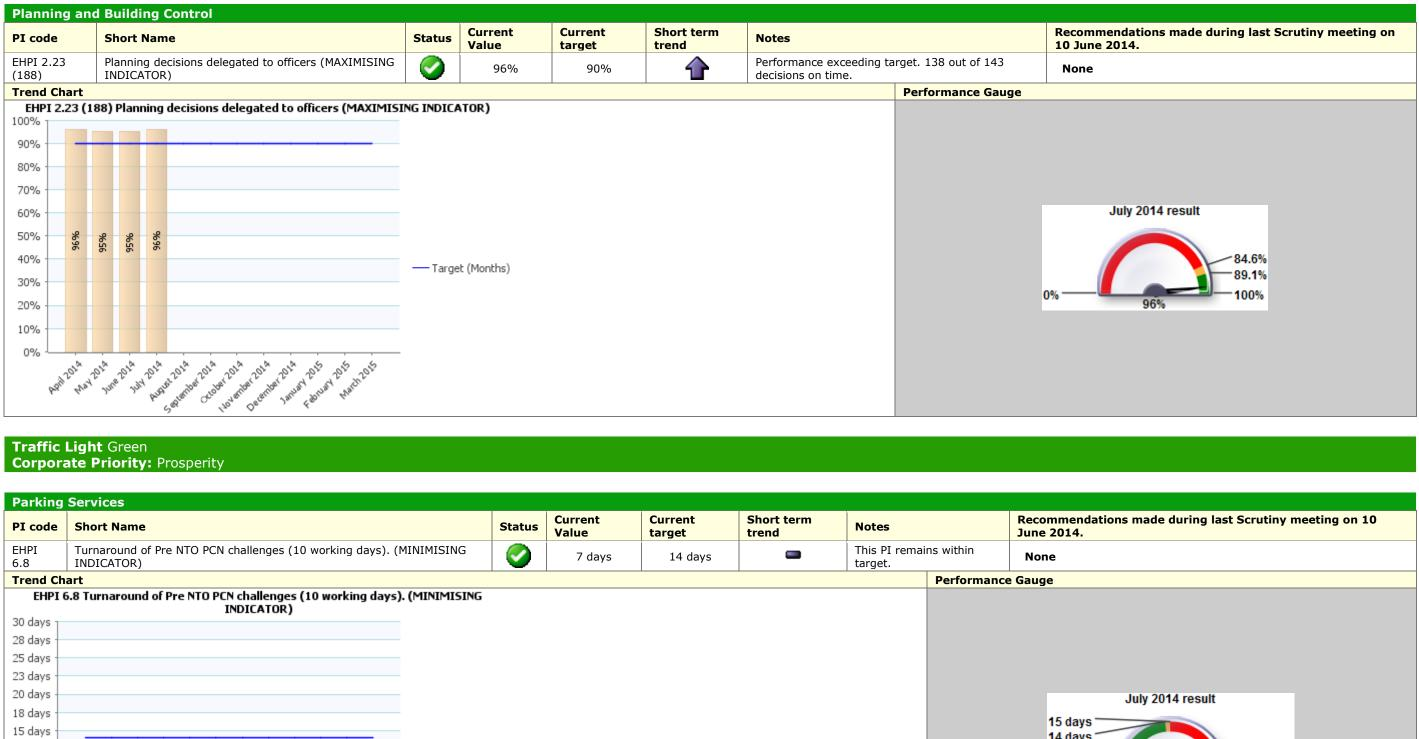


PI code	Short Name	Status	Current Value	Current target	Short term trend	Notes	
EHPI 2.6	Percentage of residual waste (refuse) sent for disposal. (MINIMISING INDICATOR)		45%	45%	N/A	With a good increase in recycling compared to Quarter 1 for 2013/14 th amount of material disposed of is below our anticipation.	ne
Trend C			•	·	·	Performance Gauge	
60% 55% 45% 40% 35% 30% 25% 20% 15% 10% 5% 0%	Percentage of residual waste (refuse) sent for dispo		— Target (Quarte			0% -	Q1



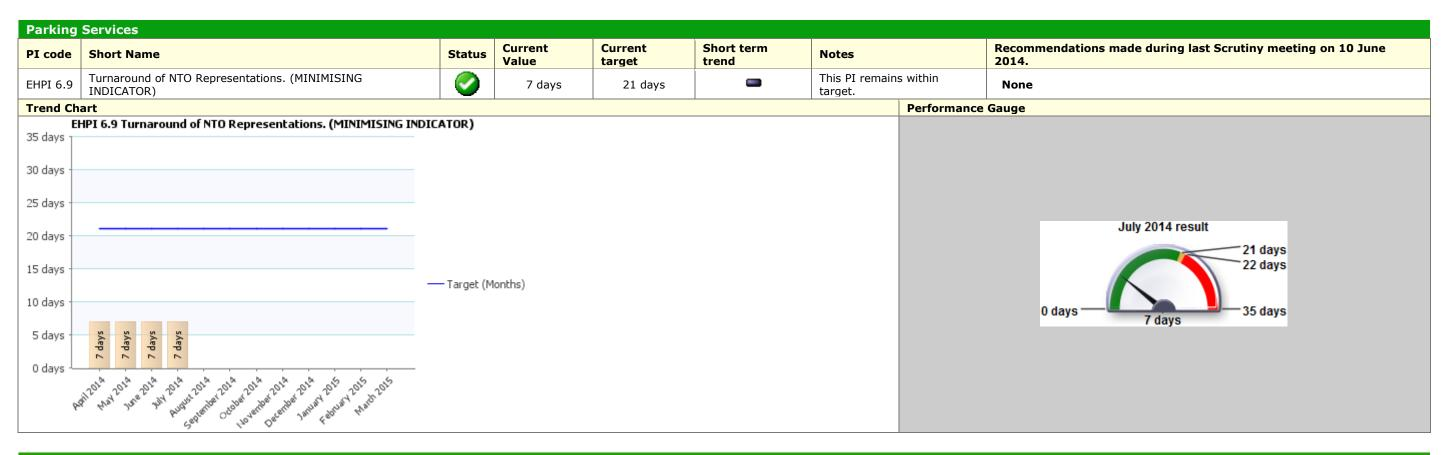




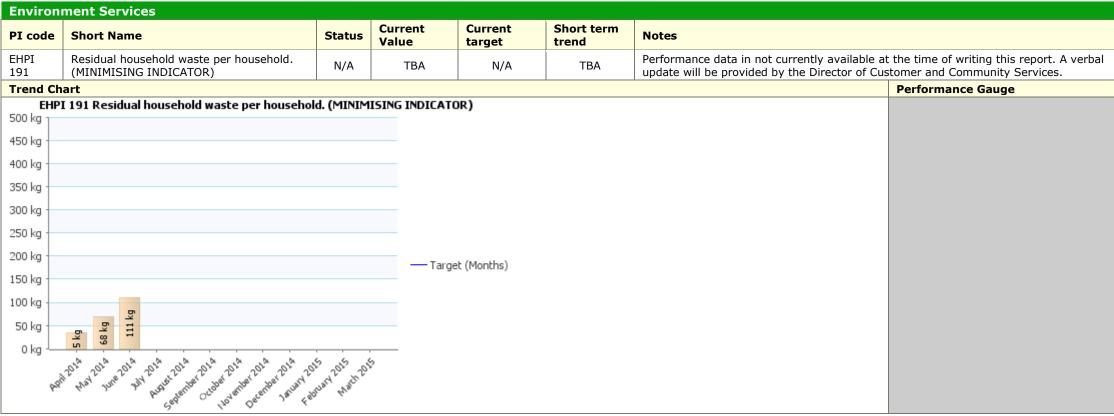


Parking	Services							
PI code	Short Name	Status	Current Value	Current target	Short term trend	Notes		Recommendations June 2014.
EHPI 6.8	Turnaround of Pre NTO PCN challenges (10 working days). (MINIMISING INDICATOR)	0	7 days	14 days	-	This PI rema target.	ins within	None
Trend Ch	art						Performanc	e Gauge
EHPI 6	i.8 Turnaround of Pre NTO PCN challenges (10 working days). (MINIMISI) INDICATOR)	G						
30 days								
28 days								
25 days								
23 days								
20 days								J
18 days								15 days
15 days								14 days
13 days								
10 days	Target (Months)						
8 days								0 days — 💻
5 days	s ve s ve							
3 days	7 days 7 days 7 days							
0 days 느								
PZ	Al 2014 2014 2014 2014 2014 2014 2014 2014							





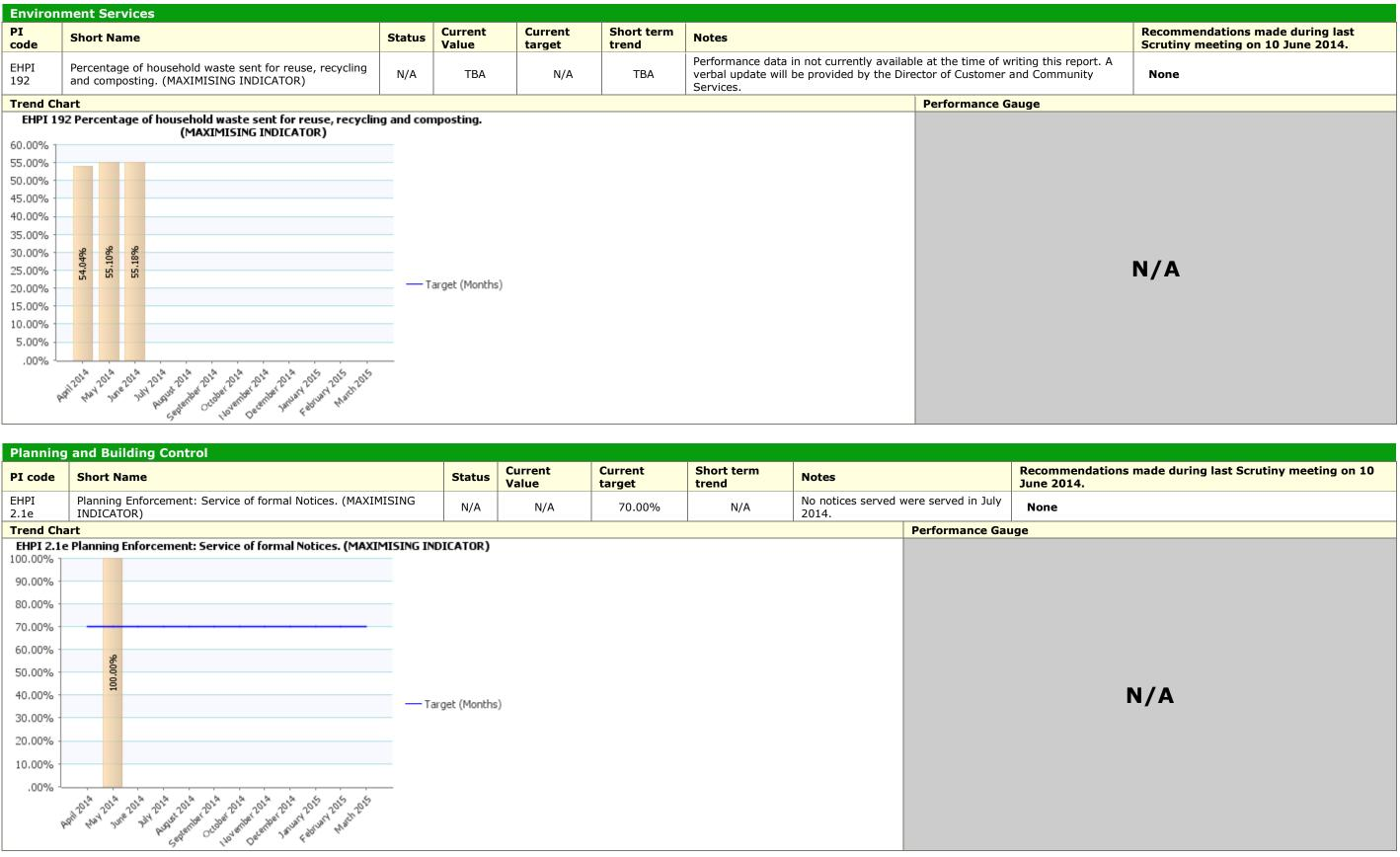
Traffic Light Unknown Corporate Priority: Place



Essential Reference Paper C

Recommendations made during last Scrutiny meeting on 10 June 2014.
None

N/A



Planning	Planning and Building Control									
PI code	Shor	t Nar	ne	Status	Current Value	Current target	Short term trend	Notes		Recommendation June 2014.
EHPI 2.1e	Plann INDIC		nforcement: Service of formal Notices. (MAXIMISIN R)	IG N/A	N/A	70.00%	N/A	No notices served 2014.	were served in July	None
Trend Cha									Performance Ga	ıge
	e Planni	ng En	forcement: Service of formal Notices. (MAXIMISIN	NG INDICATOR)						
100.00%										
90.00%										
80.00%										
70.00%	_	_								
60.00%										
		100.00%								
50.00%		00.0								
40.00%		-			s)					
30.00%		_			-,					
20.00%										
10.00% -										
.00% -	.0		a a a a a a a a a							
6	April 2012 ANAY	June 2	JA ALA 2014 2014 ALA 2014 2014 2014 2014 2015 2015 2015 2015							

PI Status							
	Alert						
	Warning						
Image: A start of the start	ОК						
?	Unknown						

Short Term Trends						
1 🔶	Improving					
-	No Change					
	Getting Worse					
	·					

Essential Reference Paper C